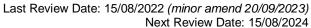


Pr8701 - Specification for Asset Information





Pr8701 - Specification for Asset Information

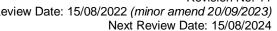
Document Details

Document Sponsor	Infrastructure Standards and Product Approvals Committee
Document Owner	Head of Asset Management, SIS
Subject Matter Expert	Project Support Services Manager
References	Refer to Appendix B of this document

Version History

Revision	Reviewed by	Approved by	Date approved	Revision type
5.0	Ben van Wegen, Manager Capital Delivery	Ben van Wegen, Manager Capital Delivery	25/11/2019	Periodic Review, inclusion of version history table
6.0	Laura Bryson, Policy & Documents Advisor	Laura Bryson, Policy & Documents Advisor	21/02/2020	Minor admin amendment to update reference title for Pr8843 and remove obsolete Pr9080 (as superseded by SEQ Asset Information Specification).
7.0	Laura Bryson, Policy & Documents Advisor	Laura Bryson, Policy & Documents Advisor	18/05/2020	Minor admin amendment to update reference title for Pr10360
8.0	Andrew Currie, Project Support Services Manager	Andrew Currie, Project Support Services Manager on behalf of Manager Capital Delivery	08/02/2021	Reviewed as part of Capital Works Reform program. Updates to references section, replacing F10435 - Project Deliverables Checklist with F10844 - Operational Readiness Checklist and template admin update.
9.0	Kate Welsh, Infrastructure Standards Engineer	Ben van Wegen, Manager Capital Delivery	11/04/2022	Minor update to add details and reference the SEQ code and certification stamps.
10.0	Alan White, Infrastructure Standards Engineer Civil Yvette Skinner, Infrastructure Standards Manager	Ivan Beirne, Head of Asset Management	15/08/2022	Updating RPEQ Certification stamps. Change of document owner.
11.0	Jenifer Munro, Document Control Officer	N/A	N/A	20/09/2023 Minor admin amend align with template format

Pr8701 - Specification for Asset



Information



Contents

1.	Introd	ntroduction		
2.	Scop	e	4	
	2.1	Responsibilities	4	
	2.2	Applicable Sections	4	
3.	Desi	gn Documentation	5	
	3.1	Design Report	Ę	
	3.2	Design Report Attachments	Ę	
	3.3	Design Report Calculations	Ę	
	3.4	Design Drawings	Ę	
	3.5	Digital Engineering (2D or 3D Models)	Ę	
4.	As B	uilt Documentation	6	
	4.1	Drawings	6	
	4.2	Digital Engineering Models	6	
	4.3	Active and Decommissioned Assets	6	
	4.4	Manuals	7	
	4.5	Commissioning	7	
	4.6	Warranties	7	
	4.7	Media	7	
	4.8	Certificates of Registration	8	
	4.9	Control Systems	8	
	4.10	Operational Contingency	8	
5.	Appe	ndices	8	
App	Appendix A – Definitions/Acronyms			
App	endix	B – References	ć	
۸nr	ondiv	C. Cortification Stamps	_	



Pr8701 - Specification for Asset Information

1. Introduction

The purpose of this Specification is to define Unitywater's requirements for the asset information documentation to be provided to Unitywater upon completion of construction and commissioning of projects undertaken for and on behalf of Unitywater.

2. Scope

Asset information comprises a suite of design, construction, commissioning, operating and maintenance documentation related to an asset or assets presented in a specified format.

In addition to providing information on operation and maintenance of an asset, the asset information provides a reference inventory for any future augmentations, operational modifications and assets that have been decommissioned.

Asset Information consist of two parts:

- Design Documentation; and
- As Built Documentation.

2.1 Responsibilities

- 2.1.1 Design Documentation shall be developed by the designer during the design phase of a project.
- 2.1.2 As Built Documentation shall be developed by the Constructor during the construction phase and finalised upon completion of commissioning.
- 2.1.3 'Practical Completion' will not be granted to the Constructor until all As Built documentation has been submitted to the satisfaction of Unitywater.

2.2 Applicable Sections

- 2.2.1 There is an Operational Readiness Checklist (<u>F10844</u>), specifying the requirements for design documentation and As Built documentation.
- 2.2.2 Unitywater will provide a completed checklist which is unique to each project and identifies all asset information required including the form of submission.
- 2.2.3 If any of the sections or subsections have been identified as Not Applicable in the Operational Readiness Checklist (<u>F10844</u>), then there is no requirement to provide Asset Information related to that section or subsection.
- 2.2.4 The Operational Readiness Checklist (<u>F10844</u>) will nominate whether a new document is required or updating of an existing document
- 2.2.5 Where new CAD drawings are required Unitywater will provide a CAD template file, Unitywater drawing number and any process tag numbers.



Pr8701 - Specification for Asset Information

3. Design Documentation

Design Documentation may comprise some or all of the following depending on the complexity of the project scope:

3.1 Design Report

Unitywater will provide a copy of the design report template (<u>F8586</u> - Design Report) to be completed by the Designer. The report shall contain, but be not limited to, the design criteria, land tenure, location, environmental issues, consultation with external parties, construction / operational issues, commissioning, safety in design and constraints that are relevant to the design. The report is to be RPEQ certified.

3.2 Design Report Attachments

Includes all associated reports used to support the design report.

3.3 Design Report Calculations

Includes all calculations used to support and validate the design in an editable format for Unitywater's future use.

3.4 Design Drawings

<u>F10844</u> - Operational Readiness Checklist will specify the level of design (concept or detailed) required and whether an update to existing drawings or creation of new drawings is required.

Design drawings shall be completed and approved by Unitywater in accordance with:

- SEQ Asset Information Specification; and
- Pr8843 Specification for Drawing, Document and Equipment Tag numbering.

Where Unitywater provide drawings of existing infrastructure in a standard other than those mentioned above the Designer shall, during design, amended such that they comply with the current standards.

3.5 Digital Engineering (2D or 3D Models)

2D CAD models are historically the accepted standard for submission of a digital design. Building Information Modelling (BIM) or other 3D graphic models are a relatively new method of digital design. Where BIM is nominated as the preferred method design, Unitywater will specify the associated Level of Detail (LOD). BIM Models shall be prepared and submitted in accordance with Pt 10360 - Project Information Requirements.

nitywater you today, investing in tomorrow.

Pr8701 - Specification for Asset Information

4. As Built Documentation

As Built Documentation asset information may comprise any of the following.

4.1 Drawings

- · Drawing Register.
- Civil.
- Electrical.
- Mechanical.
- Structural.
- · Building.
- Process and Instrumentation (P&ID's).
- Process Flow.
- Hydraulic Grade.
- Mass Balance.
- Hazardous Area Site Plans.

The form of documentation will vary according to the complexity of the works. Where both CAD and PDF's are specified for the same deliverable the PDF shall be in the format of a Smart PDF derived from the CAD file.

The following information shall comply with the applicable requirements as specified by the <u>Asset Information Specification</u> - SEQ Water Supply and Sewerage Design & Construction Code.

- As Constructed drawings.
- Site mark-ups of "Issued for construction drawings".
- · ADAC data files.
- Approved design change notices.

Upon review and acceptance by Unitywater, the Constructor is to supply "As Constructed" signed (scanned) PDF copy with "As Constructed" certifying RPEQ stamp (refer Appendix C for certification stamps).

4.2 Digital Engineering Models

This is a relatively new method of capturing asset information and includes Building Information Modelling (BIM) or other 3D graphic models. Where BIM is nominated as the preferred method of asset capture, Unitywater will specify the associated Level of Detail (LOD). BIM Models shall be prepared and submitted in accordance with Pr10360 (Project Information Requirements)

4.3 Active and Decommissioned Assets

Unitywater will provide an Excel template to be populated with active asset information. This template is configured to allow asset information to be directly imported into Unitywater's Asset Management System (Maximo). This also includes identifying any assets that may have been decommissioned during the project.

Last Review Date: 15/08/2022 (minor amend 20/09/2023)

Next Review Date: 15/08/2024



Pr8701 - Specification for Asset Information

4.4 **Manuals**

- Standard Operating Procedures (STP's only).
- Unit Process Guidelines (STP's only).
- Operations Manual.
- Maintenance Routines (active assets only).

Operations Manual shall be site specific and include sufficient information for the operation of the asset in its entirety. The information to be supplied shall include, but not be limited to, the following (where applicable):

- i. Site Specific Asset Operating Procedures a step-by-step procedure detailing:
 - HMI / SCADA Operation;
 - Checks before Starting;
 - Starting;
 - Continuous Operation;
 - Stopping;
 - Emergency Stopping;
 - Isolating of Asset Components;
 - Abnormal Operation as applicable;
- ii. Acceptable ranges for operational control;
- iii. Final commissioned equipment settings.

Maintenance Routines comprise the list of vendor recommended maintenance routines for each active asset. These will be submitted on the same template as Active and Decommissioned Assets (see Section 4.3 above).

4.5 **Commissioning**

- ITP's.
- Process Performance Test Reports.
- Commissioning Report.
- Training Records.
- Training Material.

Warranties 4.6

Warranty Register.

4.7 Media

- CCTV Footage.
- Photos.

Last Review Date: 15/08/2022 (minor amend 20/09/2023)

Next Review Date: 15/08/2024



Pr8701 - Specification for Asset Information

Certificates of Registration 4.8

- Lifting Equipment, Davits and Fall Arrest Points.
- Pressure Vessels.
- Dangerous Goods / Materials.
- Electrical.
- Fire.
- Backflow Prevention (RPZ's).
- Cathodic Protection.

4.9 **Control Systems**

- Functional Description.
- Functional Specification.

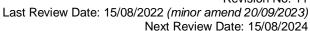
4.10 Operational Contingency

Asset Contingency Plan.

Appendices 5.

Appendix A – Definitions/Acronyms

Term	Meaning
Nil to define	



Unitywater Serving you today, investing in tomorrow.

Pr8701 - Specification for Asset Information

Appendix B - References

General

All design, equipment and workmanship shall conform to the most recent requirements of relevant local, State and Commonwealth statutory requirements and applicable, current Australian Standards.

Where no Australian Standard exists, work shall conform to the most applicable, current IEC Standard.

Where conflict exists between different Codes, Standards or Regulations, the higher requirement shall apply.

The following legislation, related Regulation and Codes apply to this specification:

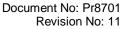
<u>Asset Information Specification</u> - SEQ Water Supply and Sewerage Design & Construction Code.

Relevant Unitywater documents that relate to this specification

Document No.	Title
F8586	Design Report
F10844	Operational Readiness Checklist
Pr10360	Project Information Requirements
Pr8843	Specification for Drawing, Document and Equipment Tag Numbering

International and Australian Standards referenced within this specification

Standard No.	Title
Nil to define	



Unity water
Serving you today, investing in tomorrow.

Pr8701 - Specification for Asset Information

Appendix C- Certification Stamps

REGISTERED SURVEYOR'S CERTIFICATION
I ,, hereby certify that the vertical and horizontal locations and dimensions shown on this drawing are a true and correct record and were located by survey.
Reg. Surveyor (Signature) Reg. Surveyor No. Date
PRINCIPAL CONTRACTOR'S CERTIFICATION
I ,, hereby certify that the as-constructed information shown on this drawing is a true and correct record of the construction works, in accordance with the contract documentation, design drawings "Issued for Construction", executed under the contract.
ENGINEER'S CERTIFICATION
I ,, hereby certify that the as-constructed details shown on this drawing are a true and correct record, as advised by others, of the works, in accordance with the contract documentation, design drawings "Issued for Construction", executed under the contract.
RPEQ (Signature) RPEQ No. Date
LICENCED ELECTRICAL CONTRACTOR'S CERTIFICATION
I ,, hereby certify that the as-constructed information shown on this drawing is a true and correct record of the installed electrical works executed under the contract.
Lic. Electrician (Signature) Lic. Electrician No. Date